

Student GIC Account Activation with RBC





Step 1 – Apply Online

Step 2 - Funding

Step 3 – Activation with RBC





RBC <> ICICI Student GIC Program Benefits

- > Exclusive Offers for Student from the 'RBC Student Account'
- > RBC Credit card with a limit upto \$2000
- ➤ Access to over 1,200 branches and 4,200+ ATMs across Canada
- > Automated fund transfer* from ICICI to RBC account
- > Additional "No fee Remittance Account" with ICICI Canada**





Activate your account upon landing in Canada

You could complete your activation through





- Download the "ICICI Bank Canada SPP" on the App Store or Google Play.
- Or through the ICICI Bank Canada website.

https://cadigital.icicibank.com/SPPCanada/apps/services/www/SPPCanada/desktopbrowser/default/index.html#/login



<u>Login to the activation module with your account number, passport number, and date of</u> birth.

The account activation steps are crucial for ensuring access to your funds. Details in the form should be complete and accurate to avoid discrepancies and rework.

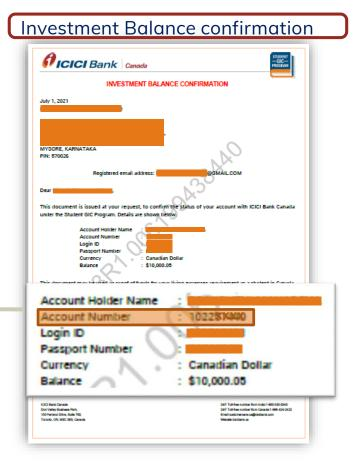
This deck will outline the RBC Student Account Activation steps





As per Canadian regulations, identity verification is required before accessing funds. Click <u>here</u> to access the activation page.

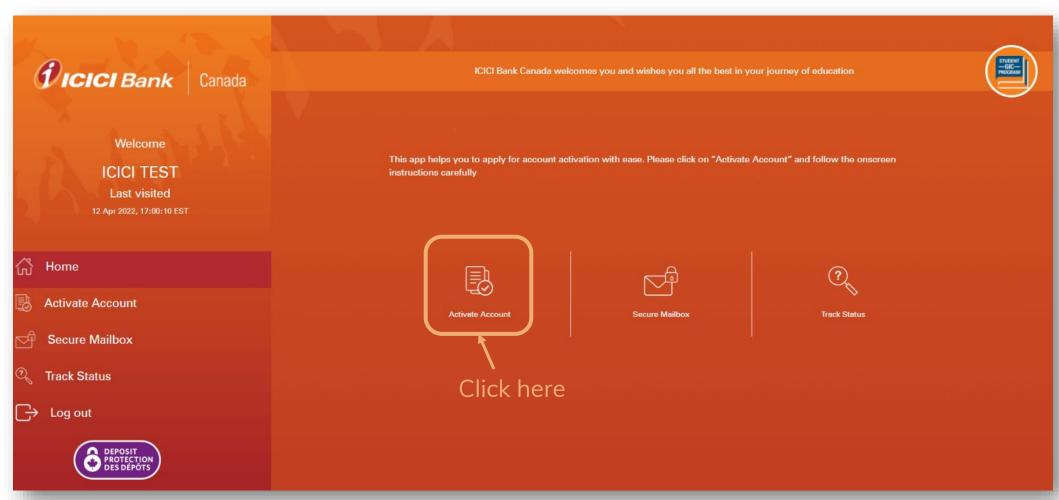








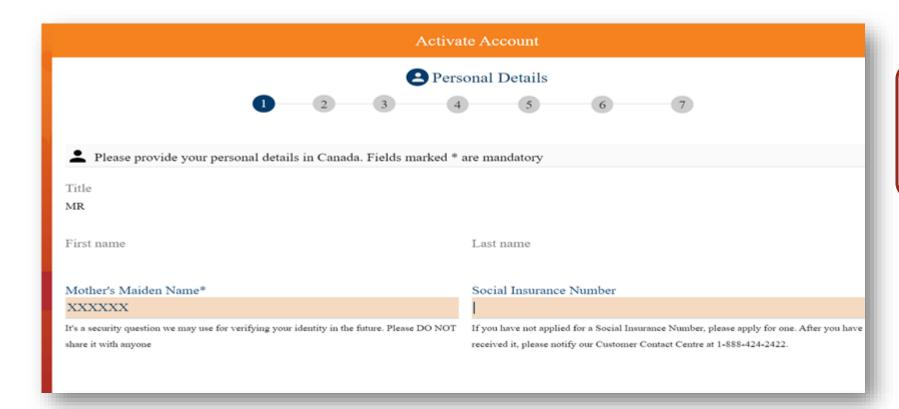
Once logged in, click on Activate Account to start the identity verification process





Student will be able to select activation through RBC in subsequent steps

Activate your account upon arrival



First page captures personal details such as Canadian home address and SIN number

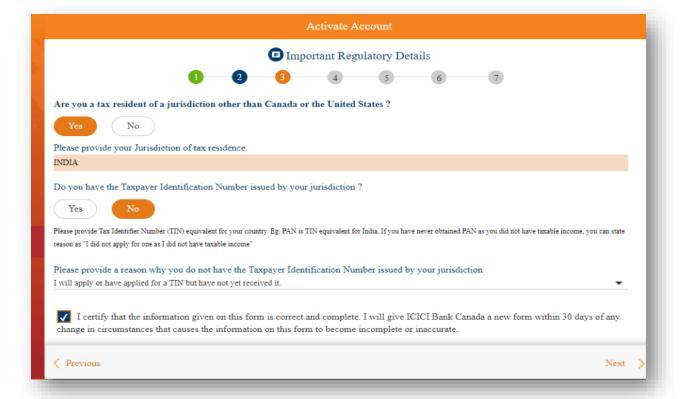


Leave the Social Insurance Number (SIN) field blank if you have not received a SIN number upon arrival. It can be updated at a later date.





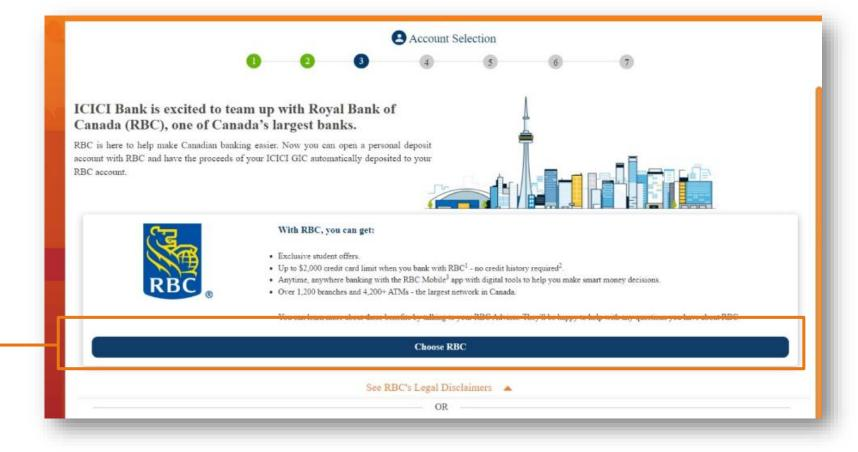
<u>Second</u> page captures important regulatory details such as nationality and tax jurisdiction



On page 2, Select "Yes" for Tax Resident other than US/Can, If you have the Pan No#, then select "Yes" and provide the Pan No#, Finally certify the information provided by ticking the checkbox at the bottom of the page.



Activate your account upon arrival

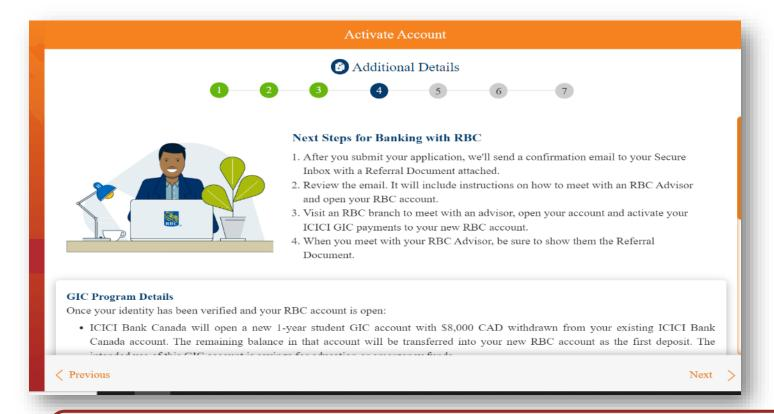


On page 3, select "RBC" option to open your personal deposit account with RBC and have the proceeds of your ICICI GIC automatically deposited to your RBC Student Account





Fourth page will give extensive details about how to access the referral document in your secure mailbox and steps after submitting this form



This page also provides detailed instructions on how to proceed with RBC account opening <u>after</u> submission of each page in the ICICI Bank Canada account Activation application







Activate Account							
Cccupational Details							
1 2 3 4 5 6 7							
♣o Please provide your occupation details. Fields marked * are mandatory							
Nature of Profession							
Student							
College / University Name*							
Fanshawe College							
College campus name / address*							
1001Fanshawe College blvd							
College Province*							
ONTARIO							
City*							
LONDON							
< Previous	Next	>					

Students will provide their College address and the duration of their studies in Canada





<u>Sixth</u> page asks the student to create an password for their remittance account with ICICI Bank Canada which will be activated once the RBC student chequing account is opened

	Activate Account						
♣ ICICI Bank Remittance Account							
0 0							
0 0							
If you choose Royal Bank of Canada's Student Chequing	Account, then ICICI Bank Canada's debit card will not work after activation.						
Set Online Building and Security 18	-St ICICI Park Const-						
Set Online Banking password for your remitte	ance account with ICICI Bank Canada						
To access your account online at icicibank.ca. you need to enter you	ur 9-digit CIF No. (Starts with 96******) as login ID. Your remittance account will be active	ated once you visit the PRC					
		ated office you visit the repe					
branch to open your RBC Chequing account. Enter Password*	Confirm Password*	area once you visit the Ribe					
branch to open your RBC Chequing account.		©					
branch to open your RBC Chequing account. Enter Password*	Confirm Password*	_					
branch to open your RBC Chequing account. Enter Password*	Confirm Password*	_					
branch to open your RBC Chequing account. Enter Password* Contains uppercase character	Confirm Password*	_					
branch to open your RBC Chequing account. Enter Password* Contains uppercase character Contains lowercase character	Confirm Password*	_					
branch to open your RBC Chequing account. Enter Password* Contains uppercase character Contains lowercase character Contains numeric character	Confirm Password*	_					
branch to open your RBC Chequing account. Enter Password* Contains uppercase character Contains lowercase character Contains numeric character Contains at least 8 Characters Long	Confirm Password*	_					
branch to open your RBC Chequing account. Enter Password* Contains uppercase character Contains lowercase character Contains numeric character Contains at least 8 Characters Long Password cannot contain the email address	Confirm Password* Password and confirm password must match	_					
branch to open your RBC Chequing account. Enter Password* Contains uppercase character Contains lowercase character Contains numeric character Contains at least 8 Characters Long	Confirm Password* Password and confirm password must match	_					

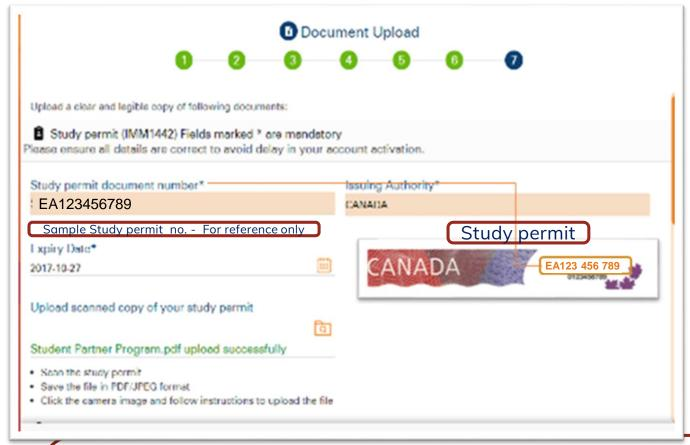




Once the RBC student chequing account has been activated, the student's ICICI Bank Canada account would convert into a <u>remittance account</u>. (Remember your Login ID and Online Banking Password to use it)



On the last page the student is required to upload their documents and provide required consent before finally submitting activation



Upload a clear and legible copy of the following documents and capture document number and expiry date:

- Study Permit (Study Permit number as shown in Image above)
- Passport




<u>F</u>

P Notification for account opening with Royal Bank of

Canada

Upon submission of the activation application, a Referral Document will be sent to the student's secure mailbox with steps to be followed for opening an account with Royal Bank of Canada.

This message is sent to your ICICI Bank Canada secure mailbox.





You can access the secure mailbox via the account activation app.

Account opening with Royal Bank of Canada

Upon receiving the referral document. Please call the RBC Toll Free number at 1-866-660-9943 to open an account or set up an in-branch appointment.

Appointment needs to be fixed with RBC on the Toll free line before you visit RBC to open the Student Chequing Account.

Documents required (to the appointment at the designated RBC branch):

- Passport,
- Study permit and
- Referral Document

need to be opening an "ICICI GIC linked account". Show the referral







ICICI Bank Student GIC Referral Program

RAKESH TEST, thank you for choosing RBC.

Follow these instructions to open your RBC account for your GIC deposit.



Call us at 1-866-660-9943 to open your account or to set up an in-branch appointment

You can reach an RBC Advisor Monday to Friday 8 a.m. - 8 p.m. ET and Saturday 9 a.m. to 5 p.m. ET (hours might change on holidays).

You'll need your passport, study permit, and permanent account number (PAN) to open an account.

To open an account by phone, you'll also need:

- A mobile phone with at least Android 8 or iOS 11.
- The RBC Mobile app. It's available from the App Store and Google Play.

Be sure to give yourself enough time. It may take up to an hour to open your account over the phone or in person.



Your funds will be automatically deposited into your new RBC personal deposit account

ICICI Bank Canada will open a new 1-year student GIC account with \$8,000 CAD withdrawn from your existing ICICI Bank Canada account. The remaining balance in that account will be transferred into your new RBC account as the first deposit. The intended use of this GIC account is savings for education or emergency funds.

Your \$8,000 CAD GIC with ICICI Bank Canada, along with any interest earned, will be automatically deposited into your RBC account in 12 equal monthly payments.

RBC Advisor, ensure that the client is part of the ICICI Bank Student GIC Referral Program and has chosen RBC for their GIC deposit account during their GIC activation, and all requirements are met at account opening

If you are unable to confirm the referral with ICICI Bank Canada, please follow the instructions you are shown on-screen.





Once the appointment with RBC has been taken and 'RBC Student Account' is opened, following will be applicable.

Standing Instructions are set-up post 'RBC Student Account' creation

- The initial installment of \$2,000 will be transferred to the RBC Student Chequing account
- Each month, the monthly installment of \$670 will be transferred to the RBC Student Chequing account
- After 12 months, you will have received the full \$10,000 CAD back, plus interest!

Your ICICI Bank Canada Account will still be a Remittance account which you can use for

- India-Canada Remittances (sending money from India to Canada
- No Monthly Administration fee account
- Online Banking/ Branch access (No debit card or cheque book facility)



Partner Offers and Services for International Students from RBC









International Students in Canada: Beyond Banking Offers Competitive Overview



Partner Services	RBC	TD	CIBC	Scotiabank	ВМО
Free Tools and Resources for Int'l students including workshops		8	8	8	8
Free Employment Webinars		8	8	8	8
Mentorship program for students		8	8	8	8
Job Search support, feedback, tools and training		8	8	8	8
Tools, guidance and resources for Home Buying Journey in Canada		8	8	8	8



Contact Us

Customer Care: Royal Bank Of Canada

Call-Center: 1-866-660-9943

Customer Care: ICICI Bank Canada

Email: spp.ca@icicibank.com

Call toll free from Canada: 1-888-424-2422

Call toll free from India: 1-800-200-3340



This document may contain proprietary, confidential or legally privileged information, and must not be shared, either in part or whole, with any person other than the intended recipients.

ICICI Bank Canada makes no representation as to the accuracy, completeness or reliability of the information contained in this document and thereby disclaims any liability with regard to the same. Any views expressed herein are non-binding on ICICI Bank Canada or its group companies.





Thank you

